

LINEAR-18 ELITE



Quite simply the ultimate in low profile auxiliary LED lighting for the road and passenger car market. The Linear-18 Elite provides astonishing levels of light output, optimised for everyday road use, where either space is a limiting factor in regards any installation, or the preference is for a sleek, aerodynamic solution to get noticed more at night than during the day. The Linear-18 Elite utilises a combination of 36x highly efficient 3W LEDs, the same as used in our 2018 WRC lighting solutions, which together deliver 12,150 lumens, and 1 lux to 488m.

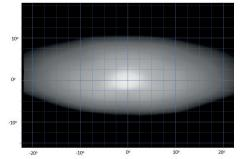


<u>LINEAR</u>

LINEAR-18 ELITE

- emium bin' LEDs
- Combination of highly efficient 3W 'premium bin' LEDs
- Vacuum-metallised optics deliver wide spread of light
- Flexible mounting options anti-theft mounting brackets included
- Sleek, low profile design facilitates installation
- Electronic thermal management
- Designed & manufactured in the UK

| Consisted from EST-Inputationalities : set debts communities : set debts com



Horizontal: 42° Vertical: 15° (2% of peak)

TECHNICAL SPECIFICATIONS







TECHNICAL OF ECH ICATIONS	
E-MARK REF	45
VOLTAGE RANGE	9V - 32V
RAW LUMENS	12150
BEAM PATTERN	Wide
BEAM DISTANCE (0.25LX)	975m
# HIGH POWER LEDS	18
POWER CONSUMPTION	126 Watts
CURRENT DRAW [†]	8.8 Amps
LED LIFE	50,000 Hrs*
WEIGHT	1090g

^{*} LED Manufacturers Specifications †At 14.4 Volts

MOUNTING OPTIONS:




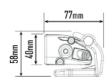




(Anti-theft fasteners included)

62mm - 54mm







LAZER LAMPS LTD

Units 1+2, Harlow Mill Business Centre, Riverway, Harlow, Essex. CM20 2FD. UK

Tel: +44(0)1992 677374 Email: sales@lazerlamps.com www.lazerlamps.com



